# P Z P Polish Energy Partners

# Q3 2011 Performance

November 2011







iomass Fuels

Wind Energy

ndustrial Outsourcing

## Contents

- Business Review
  - Existing businesses
  - Projects in progress
  - Projects in development
- Q3 2011 Financial Performance
- Summary

## **Business Review**









- Q3 2011 adjusted EBITDA excluding Wind Farms sale amounted to PLN 47.1 mil. and was above Q3 2010 level by PLN 3.8 mil.
- Q3 2011 Net Profit excluding FX on balance sheet valuation and Wind Farms sale amounted to PLN 29.5 mil. and was above Q3 2010 level by PLN 4.5 mil.
- Q3 2011 Net Profit including FX on balance sheet valuation and Wind Farms sale amounted to PLN 29.1 mil. and was below Q3 2010 level by PLN 5.7 mil.

**Business Review - Highlights** 

#### Wind Energy

- Wind Development Pipeline on track
- Construction of WF Łukaszów and WF Modlikowice in progress on time
- Application for the second tranche of EU subsidy payment for WF Łukaszów and WF Modlikowice submitted in October 2011
- Q3 2011 WF Puck performance above budget due to favourable wind conditions

#### **Industrial Outsourcing**

- EC Saturn and EL Mercury ahead of last year
- EC Zakrzów above budget
- Development of biomass power plants in progress

#### **Biomass Fuels**

- Pellet production plants GPBE North and GPBE South below budget due to high price of straw, with simultaneously poor quality (high humidity)
- Construction of GPBE East according to the schedule

# **Existing Businesses**







### **Existing Businesses**

#### EC Saturn:

- Electricity production at the budget level and above last year
- Higher ESP in comparison to Q3 2010, due to annual reconcilliation with Mondi for 2010 and the current year.
- **EC Zakrzów:** EBITDA above the budget, despite lower revenues resulting from lower demand for heat
- EL Mercury: Higher performance than last year and budget as a result of higher gas supply from the Coke Plant
- WF Puck: Better results than last year and budget due to better wind conditions
- GPBE North: Production higher than in 2010, but EBITDA below budget due to the high price of straw, with simultaneously poor quality (high humidity) that results with higher operating costs
- GPBE South: Production in line with business plan, but EBITDA below budget due to the high price of straw, with simultaneously poor quality (high humidity) that results with higher operating costs

# **Projects in Progress**







# **Projects in Progress - Wind Energy**









### **Progress in Wind Farms Implementation**

WF Modlikowice [12 turbines; 24 MW] and WF Łukaszów [17 turbines; 34 MW]

- Construction in progress on schedule and budget:
  - Assembly of all turbines in both projects completed
  - Start-up procedures have begun
- Launch of production at the turn of 2011/2012:
  - The exact date depends on completion of the grid connection by EnergiaPro
- Expansion of projects up to total capacity of 86 MW under development





# **Projects in Progress - Biomass Fuels**









## **Projects in Progress - Biomass Fuels**

- **GPBE East -** pellets production facility for servicing contract with GDF Suez Polska:
  - Land for the plant purchased, building permit granted
  - Advanced constructions, most of the processing line equipment purchased
  - Start up scheduled for end of Q1 2012
  - Full planned capacity already contracted
  - Acquistion of financing in final stage of negotiations

# **Projects in Development**









### Wind Farms Development Status



Wind farm projects at advanced stages of development

Extension of Modlikowice/Łukaszów wind farms

Project for sale in 2011

Milestone reached:

\*

- LMP Local master plan
- ED Environmental decision
- GCT Grid connection terms
- BP Building permit
  - Appeal procedure

# P Z P Polish Energy Partners

## 2011 Biomass Power Plants Development Plan

### **Biomass Power Plants**

- Biomass Power Plant South: power plant with a capacity of 30 MW connected to the electricity grid
  - Location of the plant selected, in Mid August 2011 the tender process for land purchase, as well as the process of acquiring Environmental Terms have begun and the application for Grid Connection has been put. Technical Construction design and preparations to apply for building permit in progress. Launch of operations scheduled for Q2 2014

#### Further investments in biomass power plants

Negotiations with three other industry players to launch further biomass power or heat plants of 85MWt/30MWe capacity in progress

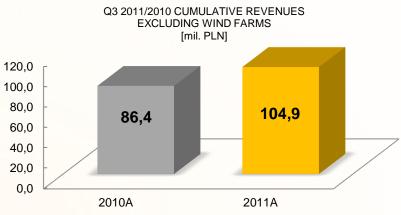
# Q3 2011/2010 Financial Performance



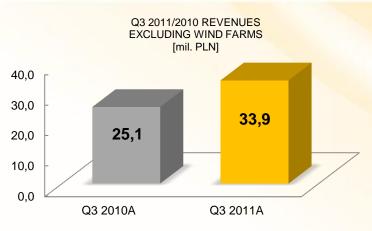




## 9 months and Q3 2011/2010 Performance -Revenues excluding Wind Farms sale



- 9 months:
  - SM higher current GE revenues
  - SM negative impact of lower RE prices on the value of production and the balance of unsold certificates
  - SM Higher annual reconcilliation for 2010 and current Equity Service Payment
  - SM recognition of profit share in 2008-2009 RE Cerificates sale-75% recognised in 12 months 2010 and 25% in 12 months 2011
  - EL Mercury higher electricity sales and higher valuation of certificates for reduced emission of CO<sub>2</sub>
  - WF Puck more energy sold due to much better wind conditions and higher va;of certificates for reduced emission of CO<sub>2</sub>
  - GPBE higher sales of pellets
  - ▶ GPBE South start of operations in January 2011
  - EC Jeziorna no revenues from operations (sold in December 2010)

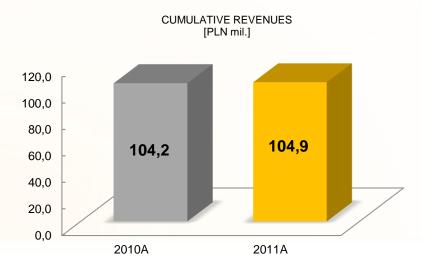


#### Q3 2011/2010:

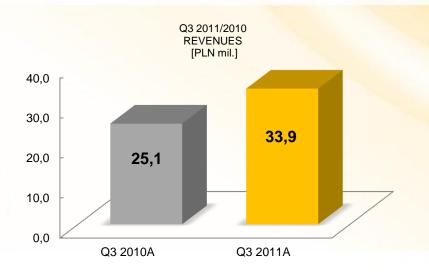
- SM higher current GE revenues
- SM negative impact of lower RE prices on the value of production value and the balance of unsold
- SM higher current Equity Service Payment
- EL Mercury higher electricity sale
- WF Puck more energy sold due to much better wind conditions
- GPBE higher sales of pellets
- GPBE South start of operations in January 2011
- EC Jeziorna no revenues from operations (sold in December 2010)



## 9 months and Q3 2011/2010 - Revenues

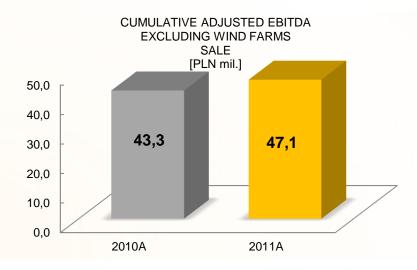


- Impact of revenues excluding Wind Farms sale
- Impact of revenues from WF Wartkowo sale in June 2010 amounted to PLN 17.8 mil.



- Impact of revenues excluding Wind Farms sale
- No sale of Wind Farms in Q3 2011 and 2010

## 9 months and Q3 2011/2010 Performance - Adjusted EBITDA\* Excluding Wind Farms sale



#### 9 months:

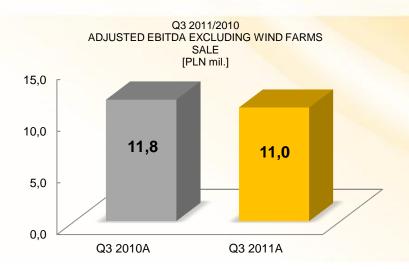
,

Impact of revenues

P ~ P

Polish Energy Partners

- EL Mercury oraz WF Puck better efficiency
- Lower management option costs by PLN 2.0 mil.
- Sale of land by the receiver and collection of PLN 4.3 mil. receivables by EC Wizów
- EBITDA in GPBE North and GPBE South lower due to higher prices of straw and higher production costs due to poor straw quality (high humidity)
- Impact of costs of arbitration proceedings with Mondi in 9 months 2011

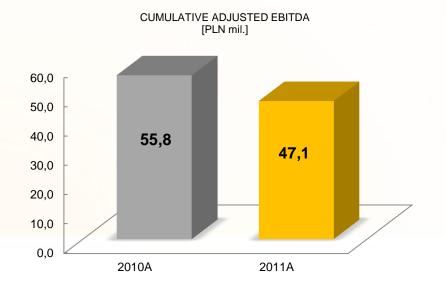


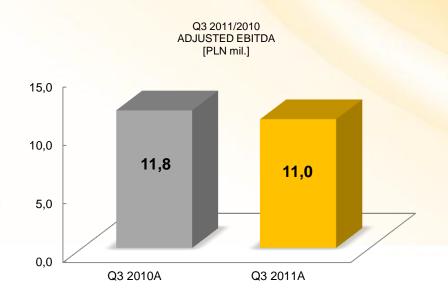
#### **3Q 2011/2010:**

- Impact of revenues
- WF Puck better efficiency
- Lower management option costs by PLN 0.7 mil.
- EBITDA in GPBE North lower due to higher prices of straw and higher production costs due to poor straw quality (high humidity)
- Impact of costs of arbitration proceedings with Mondi in Q3 2011



## 9 months and Q3 2011/2010 Performance -Adjusted EBITDA \*





Impact of Adjusted EBITDA excluding Wind Farms sale

,

- Impact of revenues from WF Wartkowo sale in June 2010 amounted to PLN 12.5 mil.
- Impact of Adjusted EBITDA excluding Wind Farms sale
- No sale of Wind Farms in Q3 2011 and 2010

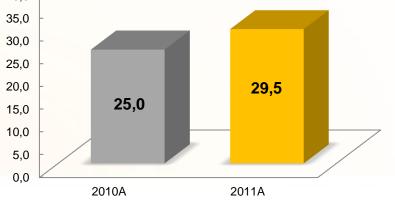
\* Adjusted EBITDA includes interest from the lease of property and shares in the profits of Wind Farms,

PZP

#### Polish Energy Partners

9 months and Q3 2011/2010 Performance -Adjusted Net Profit \* Excluding Wind Farms sale

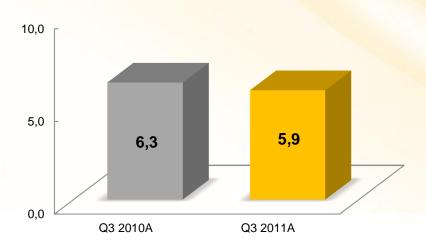




#### 9 months

- Impact of EBITDA
- Total impact of realized positive FX in 9 months 2011 lower than in 9 months 2010 by PLN 1.9 mil.
- Lower income tax costs by PLN 0.7 mil.
- Higher interest rate from cash deposits by PLN 2.0 mil.

Q3 2011/2010 CONSOLIDATED NET PROFIT WITHOUT UNREALISED F/X IMPACT EXCLUIDINFG WIND FAMS SALE [PLN mil.]

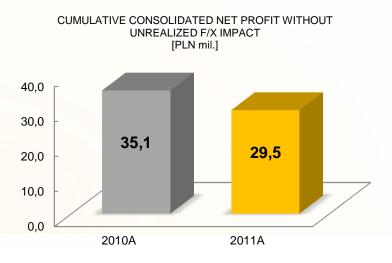


#### Q3 2011/2010:

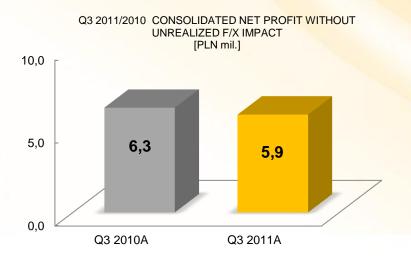
- Impact of EBITDA
- Negative impact on the amount of PLN 1.7 mil. due to realized positive FX in Q3 2011 compared to Q3 2010
- Lower income tax costs in Q3 2011
- Higher interest rate from cash deposits by PLN 0.9 mil.



## 9 months and Q32011/2010 Performance -Adjusted Net Profit\*

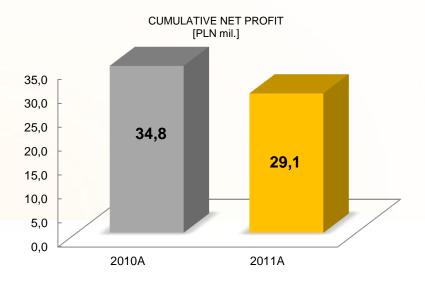


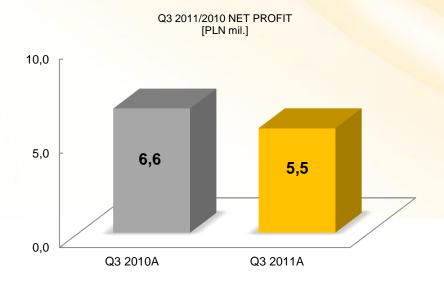
- Impact of adjusted Net Profit excluding Wind Farms sale
- Impact of WF Wartkowo sale on Net Profit in June 2010 amounted to PLN 10,1 mil.



- Impact of adjusted Net Profit excluding Wind Farms sale
- No sale of Wind Farms in Q3 2011 and 2010

## 9 months and Q3 2011/2010 Performance -Net Profit





#### 9 months

- Impact of Adjusted Net Profit
- Total negative impact of unrealized FX in 9 months 2011 higher than in 9 months 2010 by PLN 0.1 mil.

#### **Q3 2011/2010:**

- Impact of Adjusted Net Profit
- Total negative impact of unrealized FX in Q3 2011 higher than in Q3 2010 by PLN 0.6 mil.

# Summary









## Summary

- Adjusted Net Profit and Adjusted EBITDA excluding Wind Farms sales above budget and higher than last year
- Progress in Wind Farms development
- Advanced construction of WF Modlikowice and WF Łukaszów on time and budget
- Advanced construction of Biomass East according to the schedule
- Progress in development of biomass power plants